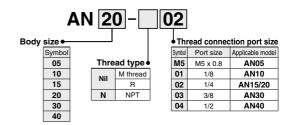
Silencer Compact Resin Type/Male Thread AN05 to 40 Series RoHS





How to Order



Specifications

Fluid	Compressed air
Max. operating pressure Note 1)	1.0 MPa
Noise reduction	30 dB(A) Note 2)
Ambient and fluid temperature	5 to 60°C Note 3)

Note 1) It indicates the inlet pressure for solenoid valve.

Note 2) The value may vary, depending on the pneumatic circuit or pressure that is exhausted from the solenoid valve.

Note 3) The product can be used in temperatures -10 to 60°C if there is no risk of water droplets forming and freezing.

Refer to page 826 for Precautions on these products.

Performance

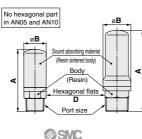
Model	Effective area mm ²	Sonic conductance C [dm ³ /(s·bar)]	Recommended flow m ³ /min(ANR)	Weight g
AN05-M5	5	1	0.4 or less	0.5
AN10-01	10	2	0.8 or less	1
AN15-02	15	3	1.0 or less	2.5
AN20-02	35	7	3.0 or less	4
AN30-03	60	12	5.0 or less	5.5
AN40-04	90	18	8.0 or less	8.5

Note) Recommended flow rate is the flow at 0.5 MPa in the inlet pressure.

Construction/Parts/Dimensions

AN05/10/20

AN15/30/40



Dimensions				
Model	Port size R, NPT	A	в	D
AN05-M5	M5 x 0.8	15	6.5	-
AN10-01	1/8	23	11	-
AN15-02	1/4	32	16	14
AN20-02	1/4	45	16.5	14
AN30-03	3/8	58.5	20	17
AN40-04	1/2	68	24	21

Silencer **Compact Resin Type/One-touch Fitting Connection** AN10 to 30-C Series ROHS





AN 20 - C 10 Body size							
Symbol	Symbol	Port size	Applicable model				
10	06	ø6	AN10				
15	07	ø1/4	AN10				
20	08	ø8	AN15				
30	10	ø10	AN20				
	11	ø3/8	AN20				
Connection type	12	ø12	AN30				
Symbol Connection type							
C One-touch fitting connection							

How to Order

Specifications

Fluid	Compressed air
Max. operating pressure Note 1)	1.0 MPa
Noise reduction	30 dB(A) Note 2)
Ambient and fluid temperature	5 to 60ºC Note 3)

Note 1) It indicates the inlet pressure for solenoid valve.

Note 2) The value may vary, depending on the pneumatic circuit or pressure that is exhausted from the solenoid valve

Note 3) The product can be used in temperatures -10 to 60°C if there is no risk of water droplets forming and freezing.

Refer to page 826 for Precautions on these products.


Performance

Model	Effective area mm ²	Sonic conductance C [dm ³ /(s·bar)]	Recommended flow m ³ /min(ANR)	Weight g	
AN10-C06	1		0.8 or less	1	Δ
AN10-C07	/	7 1.4		1	A
AN15-C08	20	4	3.0 or less	1.4	
AN20-C10	30	6	5.0 or less	3.5	A
AN20-C11	25	5	3.0 or less	3.5	
AN30-C12	41	8.2	5.0 or less	5	A

Note) Recommended flow rate is the flow at 0.5 MPa in the inlet pressure.

Construction/Parts/Dimensions





N MC MV AMP SFE

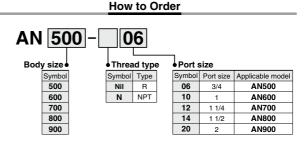
Silencer Metal Body Type **AN OO** Series



Noise reduction 30 dB(A) Low back pressure Easy mounting







Specifications

Fluid	Compressed air	
Max. operating pressure Note 1)	1.0 MPa	
Noise reduction	30 dB(A) Note 2)	
Ambient and fluid temperature	5 to 60°C Note 3)	

Ambient and fluid temperature
Note 1) It indicates the inlet pressure for solenoid valve.

Note 2) The value may vary, depending on the pneumatic circuit or pressure that is exhausted from the solenoid valve.

Note 3) The product can be used in temperatures -10 to 60°C if there is no risk of water droplets forming and freezing.

Refer to page 826 for Precautions on these products.


Performance

Model	Effective area mm ²	Sonic conductance C [dm ³ /(s·bar)]	Recommended flow m ³ /min(ANR)	Weight g
AN500-06	160	32	12 or less	165
AN600-10	270	54	20 or less	220
AN700-12	440	88	30 or less	435
AN800-14	590	118	50 or less	510
AN900-20	960	192	80 or less	740

Note) Recommended flow rate is the flow at 0.5 MPa in the inlet pressure.

Construction/Parts/Dimensions

AN500 to 900



Silencer Metal Case Type 25 Series



Exhaust in only one direction

Prevents scattering of mist and noise.



Symbo

How to Order						
25 10 -	0 • Threa	02 d type		Port si	ze	
04	Symbol	Туре		Symbol	Port size	Applicable model
05	Nil	R		002	1/4	2504, 2510
06	N	NPT		003	3/8	2505, 2511
07				004	1/2	2506
08				006	3/4	2507
10				010	1	2508
11						

Specifications

Fluid	Compressed air	
Max. operating pressure (1)	1.0 MPa	
Noise reduction	19 dB (A) (2)	
Ambient and fluid temperature	5 to 60°C ⁽³⁾	

Note 1) It indicates the inlet pressure for solenoid valve.

Note 2) The value may vary, depending on the pneumatic circuit or pressure that is exhausted from the solenoid valve.

Note 3) It can operate in temperature between -10 to 60°C if there is no risk of the moisture in the air freezing.


Refer to page 826 for Precautions on these products.

Performance

Model	Port size R	Effective area (mm ²)	Sonic conductance C [dm ³ /(s·bar)]	Recommended flow m ³ /min (ANR)	Weight (g)
2504-002	1⁄4	33.9	6.8	2.2 or less	111
2505-003	3⁄8	45.9	9.2	3.0 or less	106
2506-004	1/2	50.0	10.0	4.0 or less	113
2507-006	3⁄4	105.6	21.1	8.0 or less	310
2508-010	1	129.6	25.9	10.0 or less	514
2510-002	1⁄4	17.2	3.4	1.5 or less	57
2511-003	3⁄8	17.2	3.4	1.5 or less	55

Note) Recommended flow rate is the flow at 0.5 MPa in the inlet pressure.

Construction/Parts/Dimensions



AMV AMP SFE

AN AMC



Silencer BC Sintered Body Type **AN Series**



Ideal for the exhaust of a compact valve or pilot air.





Specifications/Model

Specifications	Model	AN101-01	AN110-01	AN120-M3	AN120-M5
Port size (1)		R 1/8	R 1/8	M3	M5
Noise reduction (dl	B (A)) (3)	16	21	13	18
Fluid		Compressed air			
Max. operating pre	ssure (2)	1.0 MPa			
Ambient and fluid t	emperature		5 to 15	0°C (4)	
Effective area (mm	²)	20	35	1	5
Sonic conductance	C [dm ³ /(s·bar)]	4	7	0.2	1
Recommended flow (m3/min (ANR)) (5)		1.6 or less	2.7 or less	0.08 or less	0.4 or less
Weight (g)		8.3	17	1	3.4
Dimensions (mm) A		21	34	9	15.5
Dimensions (mm)	В	11	13	6	8

Note 1) NPT thread for AN101 and AN110 is also available. Model no. of NPT thread is AN101-N01 and AN110-N01.

Note 2) It indicates the inlet pressure for solenoid valve. Note 3) The value may vary, depending on the pneumatic circuit or pressure that is exhausted from the solenoid valve.

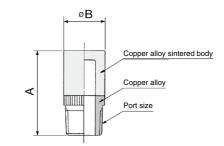
Note 4) It can operate in temperatures between -10 to 150°C if there is no risk of the moisture in the air freezing.

Note 5) Recommended flow rate is the flow at 0.5 MPa in the inlet pressure.

Refer to page 826 for Precautions on these products.

t.....i

Construction/Parts/Dimensions



Note) Surface treatment: Nickel plated

Silencer **High Noise Reduction Type** AN 02 Series



Over 35 dB (A) noise reduction Case adopts flame resistant material



Symbo

AN 402-04							
Body size •	Threa	d type		Port si	ze		
202	Symbol	Туре		Symbol	Port size	Applicable model	
302	Nil	R	1	02	1/4	AN202	
402	N	NPT	1	03	3/8	AN302	
				04	1/2	AN402	

How to Order

Specifications

Fluid	Compressed air
Max. operating pressure (1)	1.0 MPa
Noise reduction	35 dB (A) (2)
Ambient and fluid temperature	5 to 60°C ⁽³⁾

Note 1) It indicates the inlet pressure for solenoid valve. Note 2) The value may vary, depending on the pneumatic circuit or pressure that is exhausted from the solenoid valve.

Note 3) It can operate in temperature between -10 to 60°C if there is no risk of the moisture in the air freezing.

Refer to page 826 for Precautions on these products.

.....

Performance/Dimensions

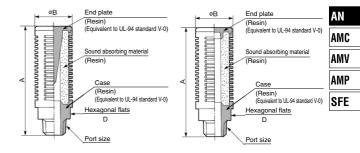
Model	Port size	Effective	Sonic conductance C	Weight	Dime	ensions (mm)
Model	R	area (mm2)	[dm ³ /(s·bar)]	(g)	Α	в	D
AN202-02	1/4	35	7	16	64	22	19
AN302-03	3/8	60	12	33	84	28	24
AN402-04	1/2	90	18	47	95	34	24

Note) Recommended flow rate is the flow at 0.5 MPa in the inlet pressure.

Construction/Parts/Dimensions



AN302/402



Silencer 40 dB (A): High Noise Reduction Type **ANA1 Series**

A high noise reduction type silencer keeps the noise level inside a plant below 85 dB (A).



How to Order

ANA1-03 Port size Symbol Port size Connection 01 1/8 02 1/4 03 3⁄8 1/2 04 Screw-in ⁸ 06 3/4 10 1 12 1 1/4 14 1 1/2 20 2 C08 Ø8 (Applicable One-touch fitting size) One-touch C10 ø10 (Applicable One-touch fitting size) fitting C12 ø12 (Applicable One-touch fitting size) * Only R is available Series

Symbol Noise reduction

Specifications

Fluid	Compressed air
Max. operating pressure (1)	1.0 MPa
Noise reduction	40 dB (A) (2)
Ambient and fluid temperature	5 to 60°C

Note 1) It indicates the inlet pressure for solenoid valve. Note 2) The value may vary, depending on the pneumatic circuit or pressure that is exhausted from the solenoid valve.

Note 3) The product can be used in temperatures –10 to 60°C if there is no risk of water droplets forming and freezing.

.....

Refer to page 826 for Precautions on these products.

I notor to page dee for i recadatorio on alcee productor

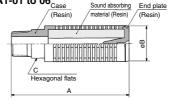
Performance/Dimensions (Screw-in connection)

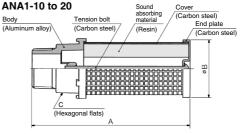
Model	Port size	Effective	Sonic conductance C		Weight	Dimen	sions	(mm)
would	R	area (mm²)	[dm³/(s·bar)]	(m ³ /min (ANR))	(g)	Α	В	С
ANA1-01	1/8	10	2	0.8 or less	4	37	16	-
ANA1-02	1/4	15	3	1.2 or less	14	64	22	18
ANA1-03	3/8	35	7	2.7 or less	22	84	25	21
ANA1-04	1/2	60	12	4.5 or less	36	98	30	24
ANA1-06	3/4	90	18	7.0 or less	110	111	46	36
ANA1-10	1	160	32	12.0 or less	180	132	50	41
ANA1-12	11/4	280	56	20.0 or less	544	200	74	60
ANA1-14	11/2	450	90	32.0 or less	612	230	74	60
ANA1-20	2	610	122	45.0 or less	873	271	86	70

Note) Recommended flow rate is the flow at 0.5 MPa in the inlet pressure.

Construction/Parts/Dimensions

ANA1-01 to 06_{Case}





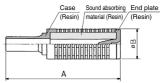
Performance/Dimensions (One-touch fitting connection)

Model	Applicable One-touch		Recommended flow		Dimensio	ons (mm)
wouer	fitting size	area (mm²)	(m ³ /min (ANR))	(g)	Α	В
ANA1-C08	ø8	11	0.8 or less	5	58	16
ANA1-C10	ø10	15	1.2 or less	13	76	22
ANA1-C12	ø12	33	2.5 or less	19	95	25

Note) Recommended flow rate is the flow at 0.5 MPa in the inlet pressure.

Construction/Parts/Dimensions

ANA1-C08 to C12





Silencer 38 dB (A): High Noise Reduction Type ANB1 Series RoHS

ANB1 series <noise reduction effect: 38 dB (A)> that has a larger effective area with the same port size as ANA1 series. It is also available for common exhaust from manifolds, etc.

Symbol

Δ



How to Order

N <u>B</u> 1	<u> </u> -03		
		t size	
	Symbol		Connection
	01	1/8	
	02	1/4	
	03	3/8	
	04	1/2	Screw-in*
	06	3/4	Screw-III
	10	1	
	12	1 1/4	
	14	1 1/2	
	C06	ø6 (Applicable One-touch fitting size)	On a tauah
	C08	ø8 (Applicable One-touch fitting size)	One-touch fitting
	C10	ø10 (Applicable One-touch fitting size)	mung
	* Only	R is available.	
	Series		

Symbol Noise reduction B1 38 dB (A)

Specifications

Compressed air
1.0 MPa
38 dB (A) (2)
5 to 60°C

Note 1) It indicates the inlet pressure for solenoid valve. Note 2) The value may vary, depending on the pneumatic circuit or pressure that is exhausted from the solenoid value.

Note 3) The product can be used in temperatures -10 to 60°C if there is no risk of water droplets forming and freezing.

..... Refer to page 826 for Precautions on these products.

.....

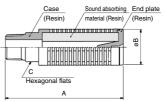
Performance/Dimensions (Screw-in connection)

Model	Port size		Sonic conductance C	Recommended flow	Weight	Dimen	sions	(mm)
wouer	R	area (mm²)	[dm³/(s·bar)]	(m ³ /min (ANR))	(g)	Α	в	С
ANB1-01	1/8	15	3	1.2 or less	10	51	22	-
ANB1-02	1/4	35	7	2.7 or less	22	81	25	18
ANB1-03	3/8	60	12	3.8 or less	35	93	30	21
ANB1-04	1/2	90	18	7.0 or less	94	107	46	24
ANB1-06	3/4	160	32	12.0 or less	175	133	50	41
ANB1-10	1	280	56	20.0 or less	462	190	74	41
ANB1-12	1 1/4	450	90	32.0 or less	612	230	74	60
ANB1-14	1 1/2	610	122	45.0 or less	871	271	86	70

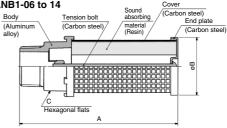
Note) Recommended flow rate is the flow at 0.5 MPa in the inlet pressure.

Construction/Parts/Dimensions

ANB1-01 to 04



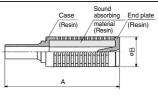
ANB1-06 to 14



Performance/Dimensions (One-touch fitting connection)

Model	Applicable One-touch		Recommended flow (m ³ /min (ANR))		Dimensi	ons (mm) B	
	fitting size	uicu (iiiii)	(117711117(74414))	(9)	A	D	11
ANB1-C06	ø6	8	0.6 or less	5	52	16	Ē
ANB1-C08	ø8	13	1.0 or less	12	73	22	
ANB1-C10	ø10	28	2.0 or less	28	94	25	Ľ
Note) Recommended flow rate is the flow at 0.5 MPa in the inlet pressure.							

Construction/Parts/Dimensions



AN

Specific Product Precautions (Silencers)

Be sure to read this before handling the products.

Design

AN Series

A Warning

1. The exhaust port could become blocked by the clogging of the exhaust cleaner.

Therefore, make sure to provide a safe design so as not to cause the whole system to malfunction. $% \label{eq:constraint}$

▲Caution

 The silencer is intended to reduce the noise of exhaust air of the compressed air emitted from pneumatic equipment. Noises other than exhaust air (noise generated inside piping, noise generated by vibration of equipment, noise of switching valves, etc.) cannot be reduced.

Take appropriate measures to find the cause of noises other than those generated by exhaust air.

The product does not function as a filter. Do not use the product as a filter regardless of negative and positive pressures.

2. If the compressed air supply is contaminated with fluids such as oil and oil mist, such fluids will be dispersed to the environment.

In such a case, an exhaust cleaner is recommended to recover fluids and reduce noise.

3. The silencing effect could vary depending on the pneumatic circuit or the pressure that is used.

Selection

≜Caution

- When selecting the silencer, the sonic conductance* (including combined sonic conductance) of the silencer should be larger than that of the solenoid valve.
 *Sonic conductance C [dm³/(s-bar)] = Effective area [mm²] + 5
- 2. Use within the range of specifications.

Operating Environment

A Warning

- Do not use in an atmosphere having corrosive gases, chemicals, sea water, water, water steam, or where there is direct contact with any of these.
- Refer to the construction drawings for silencer materials.
- 2. Avoid exposure to direct sunlight.
- 3. Do not operate in locations where vibration or impact occurs.
- Do not use the product in locations where it is near heat sources and exposed to radiation heat.
- 5. Do not use in an environment where the product is exposed to cutting oil, lubricating oil, or coolant, etc. If it is used in an environment where there is possible contact with cutting oil, lubricating oil, or coolant, exercise preventive measures.
- Do not use in an environment where foreign matter may stick to the product or get mixed in the product's interior.

It may result in clogging at an early stage, coming off or causing damage.

Mounting

- 1. If the silencer body (case) is made of plastic and is tightened too much, the silencer may be damaged.
- Tightening by using a pipe wrench or pliers may cause damage to the silencer. This method is not recommended. Please follow the procedures below for mounting.

When the body (case) is made of resin

Hold the tip of the main body (the side without thread) and screw it in. At the point where the thread begins to feel tight, use a wrench on the hexagonal flats to tighten an additional 1/4 turn. For the model without the hexagonal flats, be sure to securely tighten by hand. For the model with the M-thread, tighten the tip of the main body securely by hand until it is in contact with the end face, and then retighten it by hand. At this time, note that the retightening amount should be 30° or less.

■For BC elements

Hold the tip of the main body (the side without thread) with your fingers and screw it in tightly.

Do not hold the sintered metal part with a wrench, etc. to tighten.

When the main body is made of metal (Except BC elements)

Within the recommended tightening torque shown in the chart below, use a wrench on the hexagonal flats and tighten.

Tightening by using a pipe wrench or pliers may cause damage to the silencer. This method is not recommended.

Tightening Torques for Silencers

Connection thread	Tightening torque (N·m)
R 1/4	12 to 14
R 3/8	22 to 24
R 1/2	28 to 30
R 3/4	28 to 30
R1	36 to 38
R 1 1/4	40 to 42
R 1 1/2	48 to 50
R 2	48 to 50

- 3. Make sure not to apply a lateral load to the body during or after the installation.
- 4. When the silencer body is loosened by vibration, etc. of equipment on which a silencer is assembled, apply glue to threads to prevent loosening and reattach.

Maintenance

≜Caution

- 1. Never disassemble the silencer.
 - The silencing material is not replaceable.
- If the exhaust speed drops and the system performance decreases due to clogging, replace with a new silencer.

Make sure to verify the operating conditions of the actuator at least once a day.

3. If operation continues when it is clogged, breakage can result.